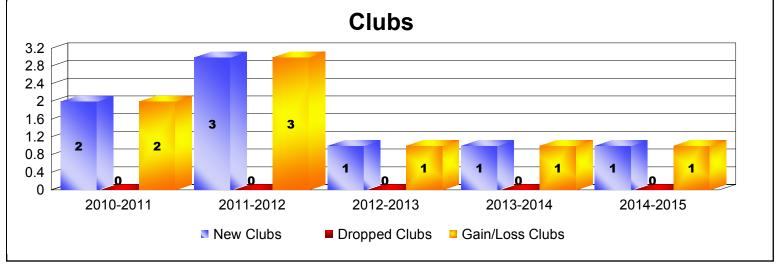
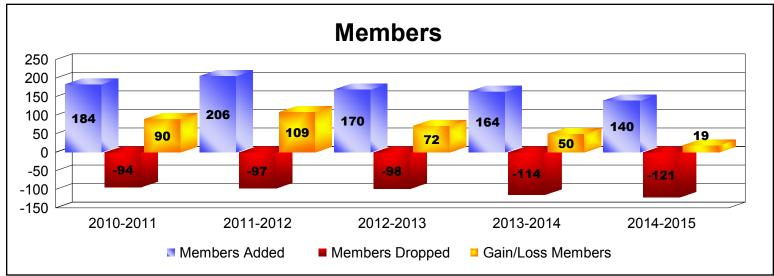
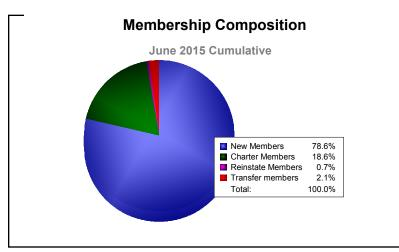
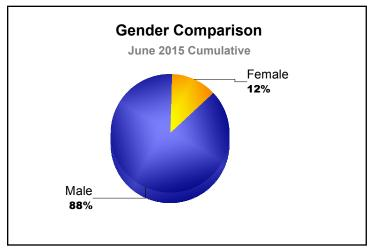
District 111WL As of June 2015 Cumulative

Year	New Clubs	Dropped Clubs	Gain/ Loss Clubs	New Members	Charter Members	Reinstate Members	Transfer Members	Total Member Added	Total Members Dropped	Gain/ Loss Members
2010-2011	2	0	2	137	41	0	6	184	-94	90
2011-2012	3	0	3	121	73	2	10	206	-97	109
2012-2013	1	0	1	132	31	0	7	170	-98	72
2013-2014	1	0	1	133	21	4	6	164	-114	50
2014-2015	1	0	1	110	26	1	3	140	-121	19
Average	2	0	2	127	38	1	6	173	-105	68









MBR0065 Page 1 of 1 7/23/2015 9:09:01AM